info@riverside-furniture.com

Trenton Occasional Tables Assembly Instructions

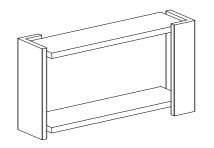
Made in India

Page 1 of 3

Warning:

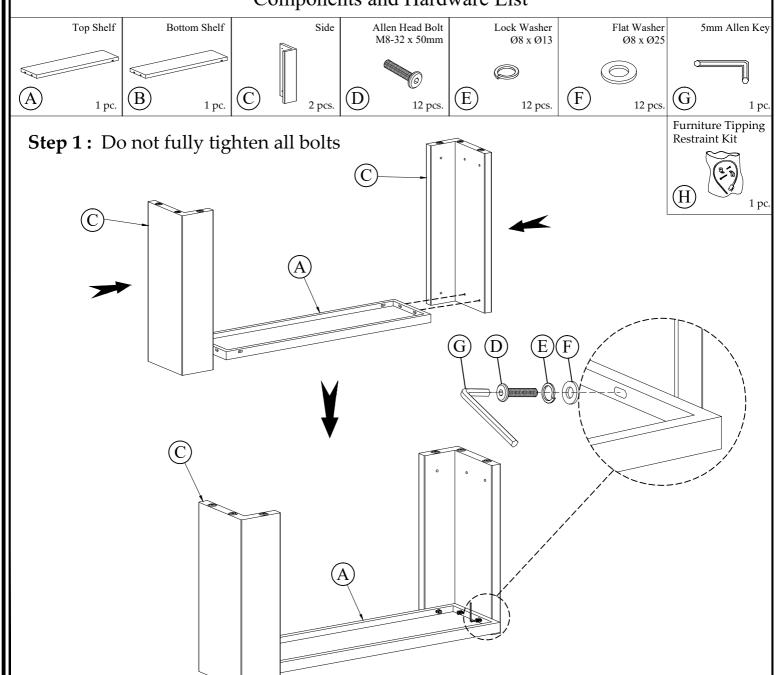
- Be sure to check all packing material carefully for small parts, which may have come loose inside the carton during shipment.
- To prevent possible scratches and damage, this furniture MUST BE ASSEMBLED BY TWO PEOPLE on a soft surface such as a blanket or carpet.

Important Use Information: We recommend using coasters, placemats and trivets when placing hot or cold containers on this item. It is also recommended to quickly cleanup any spills to minimize exposure to moisture. Doing so will prolong the life and look of the item for many years.



64815 Sofa Table

Components and Hardware List





email: info@riverside-furniture.com

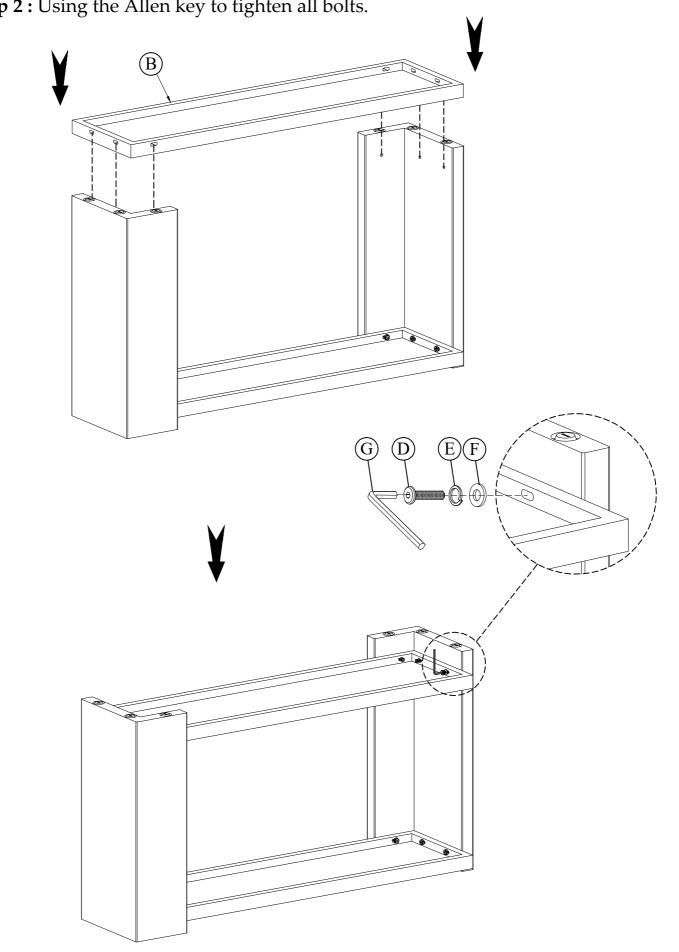
Trenton Occasional Tables Assembly Instructions

Made in India

Page 2 of 3

64815 Sofa Table

Step 2: Using the Allen key to tighten all bolts.





email: info@riverside-furniture.com

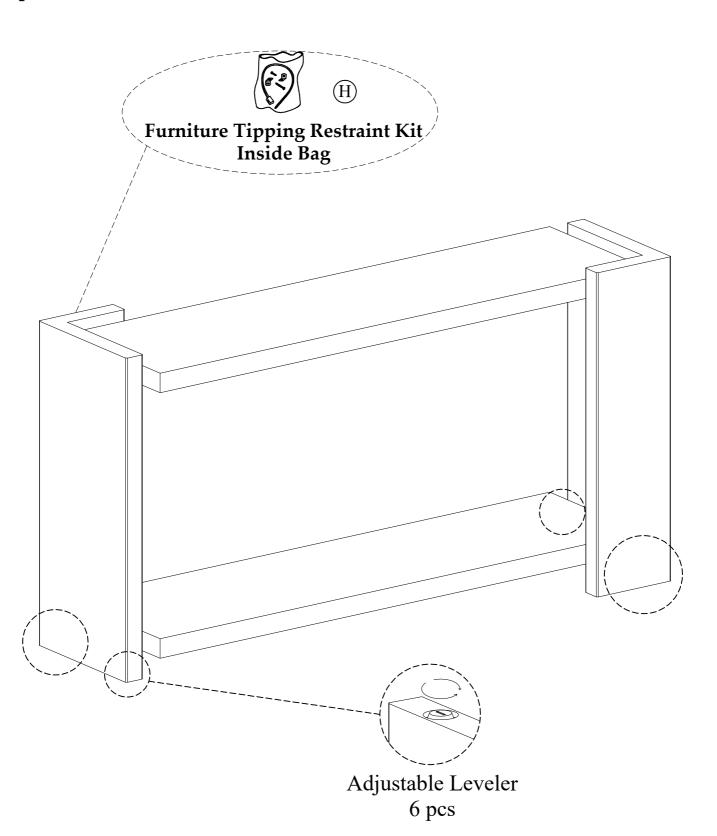
Trenton
Occasional Tables
Assembly Instructions

Page 3 of 3

Made in India

64815 Sofa Table

Step 3:



For product and personal safety, a furniture tipping kit has been included with this unit which can help to minimize the risk of the unit accidentally tipping forward, if used and properly installed per the kit manufacturer's instructions.